# Pre-requisites for ACM Dev Flask Workshop

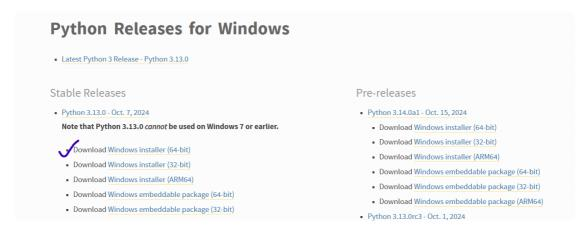
Welcome to the ACM Dev Flask Workshop! To make sure everything goes smoothly, these are some of the pre-requisites needed:

## **Python**

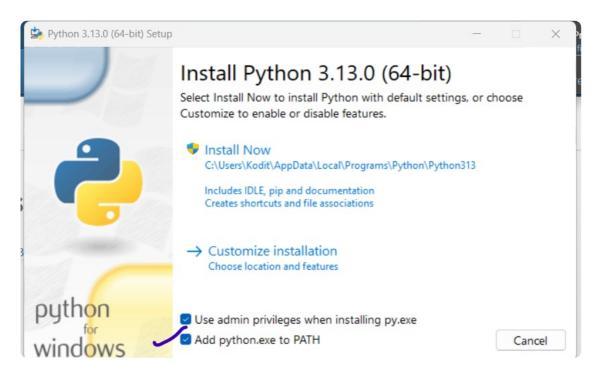
Flask is made of Python, and hence the use.

#### For Windows:

Direct to this link: Python Releases and click the first one, as shown below:



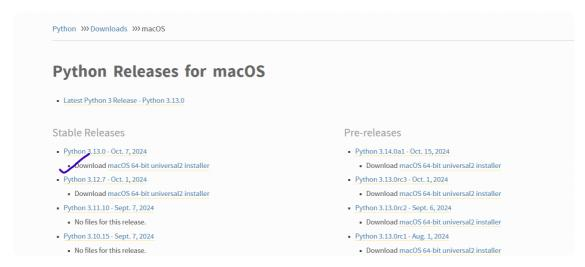
Click the download, then a pop up window will open up. In the window, tick the "ADD TO PATH"



Then, Click on "Install Now" and the Installation of Python is done!

#### For Mac-OS:

Direct to this link: Python Releases for macOS [Latest Version] and then click the first option:

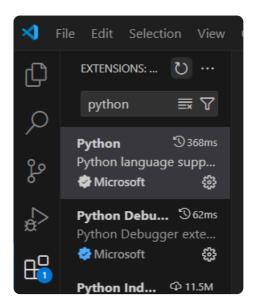


Click "Continue" for all the responses, and then it's done! You are good to go!

### **VS** Code

#### For Windows and Mac-OS:

Click on the link: Download Visual Studio Code - Mac, Linux, Windows and click the link on windows. Once done with the installation of VS code, go to extensions, type python and install python as shown:



After installing, Pre-requisites are done and you are all set to go!